



## Dentale HAHNENKRATT Medizintechnik

## E. HAHNENKRATT GMBH

Dentale Medizintechnik

Benzstraße 19 DE-75203 Königsbach-Stein

Fon 0049 (0)7232 3029-0 Fax 0049 (0)7232 3029-99

info@hahnenkratt.com www.hahnenkratt.com

Notify Body Certification EN ISO 13485





## Contentsents

	IDS news 2015		Root Post Systems
0.00	RELAX	6.01	Exatec Titan
		6.02	Exatec HT Fiber
	Mouth Mirrors	6.03	Cytec HT Fiber
1.00	ULTRA FS		Contec HT Fiber
1.01	ULTRAvision FS	6.05	Root Post System, Titanium
	MEGA FS Rhodium	6.06	
	MEGA FS	6.07	, , , , , , , , , , , , , , , , , , , ,
	TOPvision FS Rhodium	0.07	
	TOPvision FS		Temporary Purposes
	SEplus	7.01	
1.07	·	7.02	
	Economy	7.02	The viert femperary enems
1.09	Laryngeal Mirrors		Impression
1.05	Larying car iviii 1013	8.01	Copperbands /
	Handles	0.01	ATR-Impression Shells
2.01			ATT-IIIpression Silens
	ERGOform	9.01	Riveting Wheels
	ERGOform 134° C	3.01	miveting vineers
2.03	LIGOIOIII 134 C		Retraction Tube
	IDS news 2015	11.01	PULLover
2.04	ERGOgrip, ERGOtouch	11.01	FOLLOVEI
2.04	Endogrip, Endotodori		Carbide Instruments
3.01	WHO-Probe	12.01	SHARPout Crown Cutter
3.01	WHO-Flobe	12.01	Shankeut Crown Cutter
4.01	Photography Mirrors		Polishing Instruments
7.01	Thotography willtors	13.01	PoliDisk, PoliStripe
5.01	Matrixes	13.02	PoliTool
5.02	Matrix Retainers	13.02	1 0111001
5.02	iviatity netailiers		news 2016
		14.00	
		14.00	Dental Explorers





IDS News 2015

# RELAX AX

The advantages of a front surface mirror in combination with the »lite« fiberglass design, provide highest comfort for you and your patient for relaxed dental operations.

The instrument is autoclavable, acid-resistant and suitable for thermal disinfecotrs.



RELAX – designed with a perfect blend of technology and ergonomics.

comfortably light weight for relaxed dental operations

comfortable to hold due to the ergonomic design with grip recess

keeping quality colour stable, resistant against acids as well as against plaque-indicators

comfortable for patients due to the smooth finish

hygienic
due to the plane transition

due to the plane transition from mirror surface to mirror casing without any gap

silk-mat-finished, reflectionfree surface





## **RELAX** | mouth mirrors | box of 10

Size	Ø in mm	Colours	REF FS Rhodium	REF FS ULTRA
4	22	10 assortment, all colours	7 100	7 300
4	22	white	7 101	7 301
4	22	pastel yellow	7 102	7 302
4	22	pastel blue	7 103	7 303
4	22	pastel mint	7 104	7 304
4	22	pastel lavender	7 105	7 305
4	22	anthracite	7 106	7 306
4	22	pink	7 107	7 307
5	24	10 assortment, all colours	7 110	7 310
5	24	white	7 111	7 311
5	24	pastel yellow	7 112	7 312
5	24	pastel blue	7 113	7 313
5	24	pastel mint	7 114	7 314
5	24	pastel lavender	7 115	7 315
5	24	anthracite	7 116	7 316
5	24	pink	7 117	7 317



## ULTRA FS ultra bright

FRONT SURFACE



ULTRA FS – the brightest and sharpest mirror worldwide.

The new unique design of the mirror layers provides superior bright images and crystal clarity previously unavailable.



The splitted mirror shows the crystal clear bright reflection of the ULTRA FS compared to Rhodium.

### The ULTRA FS features are:

Highest reflection with crystal clear brightness

Superior colour accuracy, without any discoloration

**Exact sharpness** 

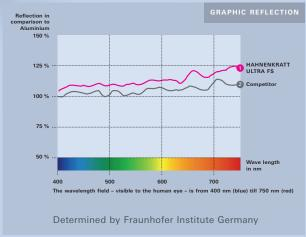
Scratch resistant

Improved comfortable cheek retraction

only one reflection = exact sharp image



Front Surface Mirror



0115











	ULTRA FS	fits only on hand	ue to a larger thread-diam lles with CS-thread. CS is outh-Korea and Spain.		SS-thread REF	CS-thread REF
0	ULTRA FS		4 plane	box of 6	6 160	6 165
	ULTRA FS		5 plane	box of 6	6 161	6 166
2	ULTRAduo FS, double sided		4 plane	box of 6	6 640	6 645
	ULTRAduo FS, double sided		5 plane	box of 6	6 641	6 646
3	ULTRAretract FS	ULTRAretract FS		box of 6	6 670	6 675
	ULTRAretract FS	ULTRAretract FS		box of 6	6 671	6 676
4	ULTRAretract FS, bifurcated s	tem	4 plane	box of 6	6 690	6 695
	ULTRAretract FS, bifurcated s	tem	5 plane	box of 6	6 691	6 696
5	ULTRAretract FS, bifurcated stem, stem double 45°		4 plane	each	6 650	
6	ULTRAmicro	mini mirror	Ø 3 mm	each	6 181	
	ULTRAmicro	mini mirror	Ø 5 mm	each	6 182	
	ULTRAmicro	mini mirror	3 x 6 mm	each	6 183	





FRONT SURFACE



Reflection in comparison to Aluminium 150 %

125 %

100 %

100 %

Wave length in nm

400 500 600 700

The wavelength field - visible to the human eye - is from 400 nm (blue) till 750 nm (red)

Determined by Fraunhofer Institute Germany

ULTRA mirror – in the standard casing – the brightest and sharpest mirror worldwide.

The new unique design of the mirror layers provides superior bright images and crystal clarity previously unavailable.



## The ULTRAvision features are:

Highest reflection with crystal clear brightness

Superior colour accuracy, without any discoloration

**Exact sharpness** 

Scratch resistant

only one reflection = exact sharp image



Front Surface Mirror





ULTRAvision FS		REF		
Size	Size Ø		Simple Stem (SS)	Cone Socket (CS)
	in mm		plane	plane
0	14	box of 3	532X0	
3	20	box of 12	533X3	536X3
4	22	box of 12	533X4	536X4
5	24	box of 12	533X5	536X5



# MEGA FS Rhodium FRONT SURFACE RHODIUM



Form follows function – it's ergonomically designed

Frame and stem made out of one single piece of stainless steel, considering ergonomical aspects; – this characterizes the uniqueness of the MEGA.



only one reflection = exact sharp image



Front Surface Mirror

Two reflections = double image



Rear Surface Mirror



0114

## MEGAretract & MEGAstretch

## FRONT SURFACE RHODIUM

## These slim designed instruments offer:

**Comfortable cheek retraction** by a wide and flat stem design. The cheek retraction aspect of the mirror has less potential for discomfort to the patient.

Hygienic by the plane surface that avoids deposits

No disturbing reflection by satin-finished stainless steel surface

Images of exact sharpness and contrast up to the smallest detail, without any distortion. The combination of bright and brilliant natural colours guarantees highest sight comfort, gentle to the eye and good for fatigue-proof working.

**Easy cleaning** due to the anti-stick effect of the special HAHNENKRATT front surface coating



MEGAstretch design for a bigger visual field



MEGAretract with improved comfortable cheek retraction by the wider and flat stem design.

## MEGAMICA MICTO

FRONT SURFACE RHODIUM

## For Microsurgery and Implantologie

The MEGAmicro mirrors provide a superior image quality, as even this very small mirrors are made of glass, – in a very thin special design. Contrary to metal, with glass it's possible to get an absolutely flat surface and thus an exact image without any distortion.

All MEGAmicro Mirrors are with 0,7 mm thickness very gracile and thus they are highly qualified for the use in microsurgery.

The MEGAmicro 3 x 6 mm is round shaped at the end for a deep inspection of the resection cavity.















	MEGA FS Rhodium	ATTENTION: Due to a only on handles with C Canada, South-Korea a	SS-thread REF	CS-thread REF		
0	MEGA	4 plane	Ø 22 mm	box of 12	6 060	6 070
	MEGA	5 plane	Ø 24 mm	box of 12	6 061	6 071
2	MEGAduo, double sided	4 plane	Ø 22 mm	box of 6	6 100	6 170
	MEGAduo, double sided	5 plane	Ø 24 mm	box of 6	6 101	6 171
3	MEGAretract	4 plane	Ø 22 mm	box of 6	6 660	6 665
	MEGAretract	5 plane	Ø 24 mm	box of 6	6 661	6 666
4	MEGAretract, bifurcated stem	4 plane	Ø 22 mm	box of 6	6 680	6 685
	MEGAretract, bifurcated stem	5 plane	Ø 24 mm	box of 6	6 681	6 686
5	MEGAstretch		18x34 mm	each	6 860	
	MEGAstretch		22x38 mm	each	6 861	
6	MEGA Parallelometer		22x37 mm	each	6 900	
	MEGAmicro	mini mirror	Ø 3 mm	each	6 200	
	MEGAmicro	mini mirror	Ø 5 mm	each	6 220	
	MEGAmicro	mini mirror	3 x 6 mm	each	6 232	
	MEGA cheek retractor	without mirror	Ø 22 mm	each	6 070 W	
	<b>MEGAabrasiv</b> Saphiere-hard glass surface suitable for use with aluminium oxide airbrasive techniques	4 plane	Ø 21 mm	each	6 080	



## MEGAFSA FS

## FRONT SURFACE

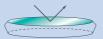
The MEGA FS is the alternative to the MEGA FS Rhodium. Rhodium is even more expensive than gold. In order to offer a more favourable front surface mouth mirror, we developed a unique combination of reflection layers on the base of our decades-long experience.

Both mouth mirrors distinguish only in the way of reflection. Rhodium reflects colours with a »warmer« touch, the new FS-Combi coating reflects with a »cooler« touch.



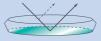
Images of exact sharpness and contrast up to the smallest detail, without any distortion

only one reflection = exact sharp image



Front Surface Mirror

Two reflections = double image



Rear Surface Mirror

Bright and brilliant reflection in natural colours thanks to an optimal reflection spectrum.

## High sight comfort

gentle to the eye and good for fatigue-proof working.

## Easy cleaning

due to the anti-stick effect of the special HAHNENKRATT front surface coating

## Unlimited resistance











MEGA FS   n	nouth mirrors	REF		
Box of 12	Ø	SS-thread	CS-thread	
size	in mm	plane	plane	
4	22	6 560	6 565	
5	24	6 561	6 566	



## TOPvision FS Rhodium S

## FRONT SURFACE RHODIUM

TOPvision FS Rhodium are coated with Rhodium on the front surface. Rhodium is a precious metal as gold and as a precious metal it's chemical resistant, even against acids.

#### The TOPvision FS Rhodium features are:

Images of exact sharpness and contrast up to the smallest detail, without any distortion

only one reflection = exact sharp image



Front Surface Mirror

Two reflections = double image



Rear Surface Mirror

Bright and brilliant reflection in natural colours thanks to an optimal reflection spectrum.

## Highest sight comfort

gentle to the eye and good for fatigue-proof working

### Easy cleaning

due to the anti-stick effect of the special HAHNENKRATT front surface coating

#### Unlimited resistance
















TOPvision FS Rhodium   mouth mirrors		REF				
Box of 1	Box of 12	Ø	Simple Stem (SS)		Cone Socket (CS)	
size	size	in mm	plane	magnifying	plane	magnifying
06		6	719X06			
08		8	719X08			
10		10	719X10			
12		12	719X12			
14		14	719X14			
16		16	719X16			
	2	18	720X2		730X2	
	3	20	721X3		731X3	
	4	22	721X4	726X4	731X4	736X4
	5	24	721X5	726X5	731X5	736X5
	6	26	720X6		730X6	
	7	28	720X7		730X7	
	8	30	720X8		730X8	



## TOPVISION FS ON FS

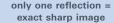
FRONT SURFACE

The TOPvision FS is the alternative to the TOPvision FS Rhodium. Rhodium is even more expensive than gold. In order to offer a more favourable front surface mouth mirror, we developed a unique combination of reflection layers on the base of our decades-long experience.

Both mouth mirrors distinguish only in the way of reflection. Rhodium reflects colours with a »warmer« touch, the new FS-Combi coating with a »cooler« touch.



Images of exact sharpness and contrast up to the smallest detail, without any distortion





Front Surface Mirror

Two reflections = double image



Rear Surface Mirror

Bright and brilliant reflection in natural colours thanks to an optimal reflection spectrum.

## High sight comfort

gentle to the eye and good for fatigue-proof working.

## Easy cleaning

due to the anti-stick effect of the special HAHNENKRATT front surface coating

## Unlimited resistance







TOPvision FS   mouth mirror	s	REF		
Box of 12	Ø	Simple Stem (SS)	Cone Socket (CS)	
size	in mm	plane	plane	
4	22	633X4	636X4	
5	24	633X5	636X5	




## SEPIUS US MOUTH MIRRORS

### HIGH QUALITY IN EACH DETAIL

Since decades dentists all over the world rely on the superior quality of our SEplus mouth mirrors.

In the dental practice mouth mirrors are daily sterilised and disinfected several times. Considering these extreme conditions, the superior quality – in every single detail – is decisive.





## Best reflection and image quality

The SEplus reflection layer with its fivefold pure silver coating guarantees an extreme high reflection. The result is a bright and most brilliant reflection in natural colours. Thus the SEplus provides a high sight comfort.


### Best stability against corrosion

According to our experience of over 50 years, the stainless steel is stable against corrosion. It complies with ISO 7153-1 (Surgical Instruments – Metallic materials).

### Best resistance against disinfection and sterilisation

The silver coating is protected by a combination of layers, mainly made out of copper and titanium, which was developed by our company. Additionally the mirror is sealed with a special protective film. This unique combination ensures the extreme long life of SE plus mouth mirrors.





SEplus   mouth mirrors		REF				
Box of 12	Ø	Simple S	Simple Stem (SS)		Cone Socket (CS)	
size	in mm	plane	magnifying	plane	magnifying	
1	16	701X1		710X1		
2	18	701X2		710X2		
3	20	702X3	706X3	711X3	716X3	
4	22	702X4	706X4	711X4	716X4	
5	24	702X5	706X5	711X5	716X5	
6	26	702X6		711X6		
7	28	701X7		710X7		
8	30	701X8		710X8		







## Adjust your own ergonomically correct angle with the flexible stem of our SEflex.

Its flat stem and special treatment of the stainless steel, taking away its rigidness, make the stem flexible. Dentist are able to adapt the SEflex stem individually to their requirements and working process.

SEflex mouth mirrors are available with a mirror that is coated with silver on the rear surface like SEplus, or alternatively with a mirror coated with rhodium on the front surface like TOPvision FS Rhodium.



SEflex   mouth mirrors   Simple Stem (SS)		REF				
Box of 12	Box of 12		Back-Surface		Rhodium-Front-Surface	
size	in mm	plane	magnifying	plane	magnifying	
4	22	741X4	746X4	742X4	747X4	
5	24	741X5	746X5	742X5	747X5	



# Economy O M Y









## THE ECONOMICALLY PRICED

## High image quality

The Economy mouth mirrors have a threefold pure silver coating. The reflection is bright and offers high image quality.


## Best stability against corrosion

According to our experience of over 50 years, the stainless steel is stable against corrosion. It complies with ISO 7153-1 (Surgical Instruments – Metallic materials).

### High resistance against disinfection and sterilisation

The silver coating is protected with a copper layer and it's additionally sealed with a special protective film.






Economy   mouth mirrors		REF			
Box of 12 size	Ø in mm	Simple Stem (SS)		Cone Socket (CS)	
		plane	magnifying	plane	magnifying
4	22	770X4	771X4	775X4	776X4
5	24	770X5	771X5	775X5	776X5



## Laryngeal FS Rhodium Mirrors



Laryngeal FS Rhodium mirrors are coated with Rhodium on the front surface. Rhodium is a precious metal as gold and as a precious metal it is chemical resistant, even against acids.

#### The features are:

Images of exact sharpness and contrast up to the smallest detail, without any distortion

only one reflection = exact sharp image



Front Surface Mirror

Two reflections = double image



Rear Surface Mirror

Bright and brilliant reflection in natural colours thanks to an optimal reflection spectrum.

## **Highest sight comfort**

gentle to the eye and good for fatigue-proof working

## Easy cleaning

due to the anti-stick effect of the special HAHNENKRATT front surface coating

#### Unlimited resistance









Laryngeal Mirrors Rhodium plane	Ø in mm	REF without thread	REF with thread	REF Mirror with handle hexagonal	REF Mirror with handle round
each	6	951RX06	950RX06	956RX06	957RX06
	8	951RX08	950RX08	956RX08	957RX08
	10	951RX10	950RX10	956RX10	957RX10
	12	951RX12	950RX12	956RX12	957RX12
	14	951RX14	950RX14	956RX14	957RX14
	16	751RX16	750RX16	756RX16	757RX16
	18	751RX18	750RX18	756RX18	757RX18
	20	751RX20	750RX20	756RX20	757RX20
	22	751RX22	750RX22	756RX22	757RX22
	24	751RX24	750RX24	756RX24	757RX24
	26	751RX26	750RX26	756RX26	757RX26
	28	751RX28	750RX28	756RX28	757RX28
	30	751RX30	750RX30	756RX30	757RX30
Laryngeal Mirrors   Handles		REF	REF		
each		400	440		



## Handles I E S FOR MOUTH MIRRORS

## **Pleasant haptics**

The high quality is characterized by the careful finish. The surfaces are fine polished and all edges are smoothly rounded. Thus, the instruments provide a pleasant handling.

The hollow Handles are well-balanced and lightweight. A wider diameter of some handles and especially the grip recess provide relaxed grip and therefore relaxed working.

## Satin-finished surface

eliminates disturbing glares and gives the instruments an exclusive finish

## Outstanding stability against corrosion

According to our experience of over 50 years, the stainless steel is stable against corrosion. It complies with ISO 7153-1 (Surgical Instruments - Metallic materials).



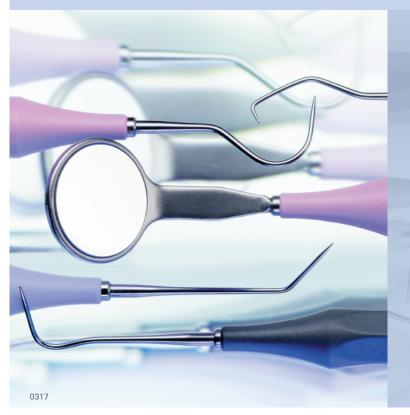
0916 2.01

Handles for Mouth Mirrors, Length 130 mm		SS-thread REF	CS-thread REF
Stainless Steel polished, octagonal, SE-form	each	413	415
Stainless Steel polished, octagonal, serrated	each	420	421
Stainless Steel polished, round, serrated	each	426	427
Stainless Steel polished, round, serrated	each	5012	5013
Stainless Steel polished	each	430	431
Stainless Steel polished, hollow	each	460	461
Stainless Steel satin-finished surface, hollow	each	466	467
Stainless Steel polished, hexagonal, hollow	each	470	471
Stainless Steel satin-finished, hexagonal, hollow	each	476	477
Stainless Steel polished, hexag., hollow 135 mm	each	480	481
Chrome-plated brass, hexagonal, hollow	each	422	423
Stainl. Steel satin-finished, hexagonal	each	474	





**IDS News 2017** 



### **ERGOform Handles**

The glassfiber-reinforced plastic material of the ERGOform Handles is successfully used in practice since 2015 with our RELAX Mouth Mirrors. The material is autoclavable, colour- and shape-stable as well as resistant against acids and plaque-indicators.

Because of the lightweight material low-fatigue work is ensured and the wider diameter in the front and especially the grip recess provide a relaxed grip. The Handles for Mouth Mirrors and Explorers are available in the same colours as the RELAX Mouth Mirrors. Thus the practice organisation can be simplified.

## **ERGOtouch Explorer**

made out of martensite surgical steel according to EN ISO 7492 ensures a high bending strength and flexibility.

The Explorers are permanently fixed.

Autoclavable up to 134°C



## **ERGOform** | Handles and Explorers | each


## The Explorers are permanently fixed.

	Handles for Mouth Mirrors REF	Form A 010 Fig. 23 REF	Form C 030 Fig. 8 REF	Form D 040 Fig. 9 REF	Form F 060 Fig. 6 REF	Form G 070 Fig. 17 REF
white	540	540 – A	540 – C	540 – D	540 – F	540 – G
pastel yellow	541	541 – A	541 – C	541 – D	541 – F	541 – G
pastel blue	542	542 – A	542 – C	542 – D	542 – F	542 – G
pastel mint	543	543 – A	543 – C	543 – D	543 – F	543 – G
pink	544	544 – A	544 – C	544 – D	544 – F	544 – G
pastel lavender	545	545 – A	545 – C	545 – D	545 – F	545 – G
anthracite	546	546 – A	546 – C	546 – D	546 – F	546 – G



## ERGOform 134°C 134°C

HANDLES IN ERGONOMICAL DESIGN



## ERGOform 134°C

## Ergonomical design

The ERGOform Handles are lightweight and well-balanced due to the slim shaped end of the Handle. The wider diameter in the front and especially the grip recess provide relaxed grip and thus relaxed working.

### **Pleasant haptics**

The satin-finished surface and the smoothly rounded edges provide pleasant haptics and handling.

## Autoclavable up to 134°C

ERGOform 134°C, Handles for Mouth Mirrors	SS-thread REF	CS-thread REF		
	white	each	540	560
	pastel yellow	each	541	561
	pastel blue	each	542	562
	pastel mint	each	543	563
	pastel lavender	each	545	565
	anthracite	each	546	566
	pink	each	544	564
	ocean blue	each	547	567
	turquoise green	each	548	568
	berry	each	549	569





### FOR PREVENTIVE ODONTOLOGY

## Finely rounded tip

for minimally invasive treatment

## Dark black, non-fading scale

offers excellent identification of measurement

## **Totally resistant**

against all kinds of disinfection and sterilization methods.



0116 3.01




WHO-Probe   box of 1 PSI Peridontometer with rounded tip scale 0,5 – 3,5 – 5,5 – 8,5 – 11,5	REF
Stainless Steel polished	5 010
Stainless Steel satin finished, hollow	5 015



### Photography Mirrors

RHODIUM FRONT SURFACE + ULTRA FRONT SURFACE



The images are of exact sharpness and contrast without any distortion up to the smallest detail. In combination with the bright and brilliant reflection in natural colours, you get intraoral images of explanatory power.



The FS Rhodium mirror provides options of new perspectives.





**Rhodium FS** 




**ULTRA FS** – the brightest and sharpest mirror worldwide. The new unique design of the mirror layers provides superior bright images and crystal clarity previously unavailable.

Canon 7D und Metzblitz: Blende 25 - Zeit 125 - ISO 100

Information, tips and tricks as well as dates of photography courses can be found on www.dentalfotografie.com









### Photography Mirrors | for intraoral photos, front surface coated.

		<b>REF</b> double-sided FS Rhodium		REF single sided ULTRA FS	REF single sided FS Rhodium handle	REF single sided ULTRA FS handle	REF single sided FS Rhodium handle V-shaped	REF single sided ULTRA FS handle V-shaped
1	58 x 76 mm	6300 X 1	6500 X 1	6700 X 1	6530 X 1	6730 X 1		
	66 x 95 mm	6300 X 5	6500 X 5	6700 X 5	6530 X 5	6730 X 5		
2	74 x 106 mm	6300 X 2	6500 X 2	6700 X 2	6530 X 2	6730 X 2		
3	42 x 128 mm	6300 X 3	6500 X 3	6700 X 3	6530 X 3	6730 X 3	6540 X 3	6740 X 3
4	36 x 120 mm				6530 X 3KFO	6730 X 3KFO	6540 X 3KFO	6740 X 3KFO
	55 / 40 x 157 mm	6300 X 4						
	53 / 31 x 142 mm	6300 X 6						
	86 / 77 x 133 mm	6300 X 7						
	71 / 62 x 133 mm	6300 X 8						
	47 x 153 mm	6300 X 9						

Suitcase for Photogr. Mirrors		REF
For 3 Photography Mirrors with handle, empty Outside: 285x240x100 mm	each	6660 KO
For 1 Photography Mirror without handle, empty Outside: 160x140x35 mm	each	6661 KO

More shapes are possible; don't hesitate to contact us!



## Matrixes X ES





MICRO THIN: 0,03 mm 0,04 mm 0,05 mm

### **Outstanding tensile strength**

HAHNENKRATT matrixes and matrix bands are produced in various shapes. The stainless steel offers outstanding tensile strength.

### Handy dispenser

for the rolled matrix bands. The dispenser allows an easy handling, since the band can be just pulled out and back in at the upper opening of the dispenser.





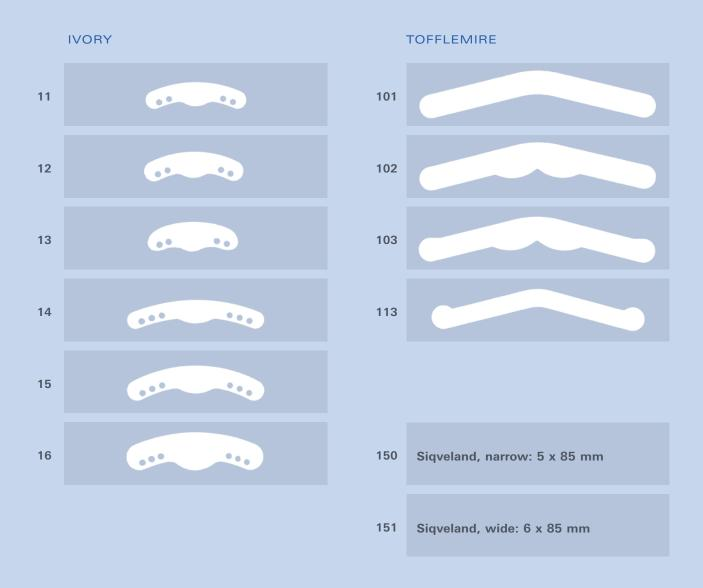


Matrixes   0,04 mm thick	REF						
package of 12	40X1	40X2	40X3	40X4	40X5	40X6	40X7
	40X11	40X12	40X13	40X14	40X15	40X16	
	40X101	40X102	40X103	40X113	40X150	40X151	
package of 100	41X1	41X2	41X3	41X4	41X5	41X6	41X7
	41X11	41X12	41X13	41X14	41X15	41X16	
	41X101	41X102	41X103	41X113	41X150	41X151	

Matrix bands in dispenser										
roll of 1m (cardboard dispenser) thickness in mm			width	roll of 3 m thickness in mm			width		roll of 10 m	
0,03	0,04	0,05	•	0,03	0,04	0,05	▼	0,03	0,04	0,05
10 134	10 144	10 154	4 mm	10 334	10 344	10 354	4 mm	10 034	10 044	10 054
10 135	10 145	10 155	5 mm	10 335	10 345	10 355	5 mm	10 035	10 045	10 055
10 136	10 146	10 156	6 mm	10 336	10 346	10 356	6 mm	10 036	10 046	10 056
10 137	10 147	10 157	7 mm	10 337	10 347	10 357	7 mm	10 037	10 047	10 057



## NYSTRÖM





## Matrix Retainers tainers

HIGH QUALITY FINSIH
MADE OF STAINLESS STEEL









0913 **5.02** 















### System Box+Organizer Ganizer

FOR POST SYSTEMS

### Made out of stainless steel





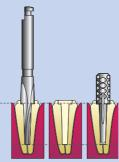
System Box	REF	
System Box for Cytec, empty	10 001	
System Box for Contec, empty	each	10 002
System Box for Exatec fiber, empty	10 003	
System Box for Exatec Titan, empty	each	10 004
System Box for Exatec-S Titan, empty	10 005	
Organizer for System Box and Blister Package, empty	10 000	



## Exatec Titanium ROOT POST SYSTEM



with integrated head cutter calibrates a precise support



### The precise support

ensures the axial support of the post head in the dentine and stops precisely the movement of post to the apical direction.



#### Exatec

Passive root posts made of Titanium with a microrough surface.

### **Exatec-S**

Active root posts made of Titanium with a special shaped self-tapping thread.

The anchoring is made with maximum 3 rotations without putting strain to the dentine and with a torque of only 7,9 +/- 1,7 Ncm\*) that is comparatively low.

\*) determined in a comparative dissertation in 1994

#### **Exatec-G**

Casting posts and temporary posts for the casted reconstruction.

### Optimized stability of reconstruction

The conical apical part can be designed longer than a cylindrical shape and has an exceptionally small end. Due to these advantages the conical Exatec posts can be inserted deeply into the root canal.



#### THE SYSTEM

A root post which is conically shaped in its apical section has many advantages over cylindrical posts:

Due to the fact that conical shape corresponds to the contour of most natural roots, more tooth substance is preserved in the critical area, and the risk of root fracture is minimised. The Exatec post is thickest and therefore strongest at the point of greatest stress i. e. at the point between apical part of post and post head.

However, conical posts must have a secure fitting, which is free from tension. With this requirement in mind, the Exatec Calibration Drill was developed. Head Cutter and Drill combined to one single instrument. The Calibration Drill prepares a precisely calculated support, centred and aligned for the Exatec Post.

The post head is designed to fit tightly into the calibrated post support, thereby providing improved fracture resistance and the highest preservation of tooth substance possible.



Exatec-S root post
precise placing by using
Glasionenemercement Ketac Cem
Radiopaque, because of a minimal
grain size of 0,1 – 1,2 µm
(magnification 10x)

### **EXATEC**

### **Titanium post**

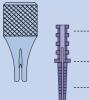


REF 42 300



REF 10 000 + REF 10 004 (empty)

### **EXATEC-S**



### **Titanium post**

4 cement escape grooves

Large post cross-section (> 3 mm²) and rounded juncture provide for high strength

--- Self-tapping thread

..... Rounded tip

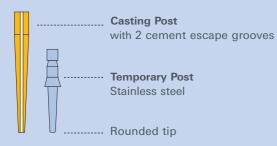


REF 45 500



REF 10 000 + REF 10 005 (empty)

### **EXATEC-G**





REF 42 700



# Exatectec ROOT POST SYSTEM

Exatec is designed for teeth with high coronal damage.



### Overview of your advantages:

### Utmost bending strength

HT-Carbonfiber: 1.857 MPa HT-Glassfiber: 1.678 MPa Determined accordingly to EN ISO 178

Utmost fatigue and fracture resistance

Homogeneity due to dentin-like elasticity

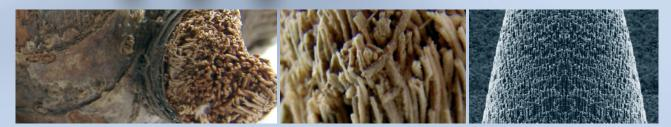
Safe adhesion due to micro-retentive surface

Effectively and sharply cutting burs

High radiopacity

Scientifically and practically proved since 1995

For further information please see our brochure or visit our website www.hahnenkratt.com.



Bionics offers indications for the technical way of designing biological systems.

Even the fibre reinforced composite technique originates fom biological structures.

1014 6.02







REF 42 600

REF 42 610

REF 10 003 + REF 10 000

Exatec   Root Post System		Post head-Ø apik. lenght apic. Ø apic. Ø ▼ mm	universal	2,6 6,6 1,461 0,98 mm	2,7 8,0 1,559 0,98 mm	2,8 9,7 1,681 0,98 mm	2,2 - - 0,98 mm
		Code	-	white	yellow	blue	green
		package of			REF		
	Preshaping Drill with guiding tip	1	42 010				
	Preshaping Drill with cutting tip	1	43 000				
	Pilot Drill with partial cutting tip	1	42 100				
	Calibration Drill	1		42 001	42 002	42 003	
	Calibration Drill	1					42 005
Exatec Carbon HT-Carbonfiber	Set Standard	Assortment	42 400				
	Trial Kit	Assortment	42 410				
0.0000	HT-Carbonfiber	10		42 411	42 412	42 413	
	HT-Carbonfiber	10					42 415
Exatec blanco HT-Glassfiber	Set Standard	Assortment	42 600				
	Trial Kit	Assortment	42 610				
	HT-Glassfiber	10		42 611	42 612	42 613	
	HT-Glassfiber	10					42 615
System Box + Organizer,	empty	1	10 003 + 10 000				

Content of the assortment: Please see our price list.





Cytec is designed for roots with rather cylindrical shape.

### Overview of your advantages:

### Utmost bending strength

HT-Carbonfiber: 1.857 MPa HT-Glassfiber: 1.678 MPa Determined accordingly to EN ISO 178

### Utmost fatigue and fracture resistance


Homogeneity due to dentin-like elasticity

Safe adhesion due to micro-retentive surface

Effectively and sharply cutting burs

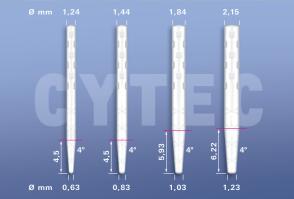
High radiopacity

Scientifically and practically proved since 1995






For further information please see our brochure or visit our website www.hahnenkratt.com.









REF 43 600 REF 43 610

REF 10 001 + REF 10 000

Cytec   Root Post System			universal	1,2 mm	1,4 mm	1,8 mm	2,2 mm		
			-	white	yellow	blue	black		
		package of		REF					
	Preshaping Drill with guiding tip	1	42 010						
	Preshaping Drill with cutting tip	1	43 000						
	Calibration Drill	1		43 001	43 002	43 003	43 004		
	Calibration Drill with long shank	1		43 001-L	43 002-L	43 003-L			
Cytec Carbon HT-Carbonfiber	Set Standard	Assortment	43 400						
TH Carboniber	Trial Kit	Assortment	43 410						
	HT-Carbonfiber	10		43 401	43 402	43 403	43 404		
Cytec blanco HT-Glassfiber	Set Standard	Assortment	43 600						
	Trial Kit	Assortment	43 610						
	HT-Glassfiber	10		43 601	43 602	43 603	43 604		
System Box + Organizer,	empty	1	10 001 +	10 000					

Content of the assortment: Please see our price list.



# Contected ROOT POST SYSTEM

Contec is designed for roots with rather conical shape. The shape is designed with two different tapers and follows the natural shape of the root canal.

### Overview of your advantages:

### Utmost bending strength

HT-Carbonfiber: 1.857 MPa HT-Glassfiber: 1.678 MPa Determined accordingly to EN ISO 178

Utmost fatigue and fracture resistance

Homogeneity due to dentin-like elasticity

Safe adhesion due to micro-retentive surface

Effectively and sharply cutting burs

High radiopacity

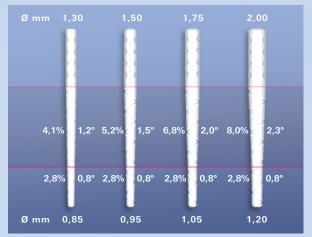
Scientifically and practically proved since 1995








For further information please see our brochure or visit our website www.hahnenkratt.com.









REF 44 600 REF 44 610

REF 10 002 + REF 10 000

Contec   Root Post System	ı		universal	1,30 mm	1,50 mm	1,75 mm	2,00 mm		
		Code	-	white	yellow	blue	black		
		Package of	REF						
	Preshaping Drill with guiding tip	1	42 010						
	Preshaping Drill with cutting tip	1	43 000						
	Calibration Drill	1		44 001	44 002	44 003	44 004		
Contec Carbon HT-Carbonfiber	Set Standard	Assortment	44 400						
TH Carboniber	Trial Kit	Assortment	44 410						
	HT–Carbonfiber	10		44 401	44 402	44 403	44 404		
Contec blanco HT-Glassfiber	Set Standard	Assortment	44 600						
TTT Glassilson	Trial Kit	Assortment	44 610						
HT-Glassfiber		10		44 601	44 602	44 603	44 604		
System Box + Organizer,	empty	1	10 002 + 10 000						

Content of the assortment: Please see our price list.



## Root Post Systems / STEMS









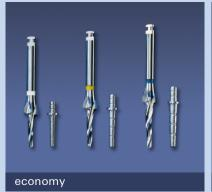
0509 **6.05** 

Root Post Systems		Length	12 mm	14 mm	16 mm	17 mm
mamam	Content			REF		
economy	Assortment: 1 Pilot Drill 3 Calibration Drills 3 x 10 Root Posts	41 250				
В А	Diameter A B		1,65 1,1	1,9 1,3	2,2 1,5	
Combi-Package	10 Posts, 1 Drill		41 200	41 201	41 202	
Calibration Drill	1		40 000	40 001	40 002	
classic	Assortment: 1 Pilot Drill 2 Calibration Drills 2 x 10 Root Posts	41 220				
В А	Diameter A B			1,8 0,96		1,8 0,96
Combi-Package	10 Posts, 1 Drill			41 226		41 221
Calibration Drill	1			40 026		40 021
elyptic	Assortment: 3 x 10 Root Posts	41 260	1,63	1,88	2,20	
Refill	10 Root Posts		41 210	41 211	41 212	
Enlarging Drill, universal with cutting tip	1	43 000				



## Root Post Systems / Stems

MEDICALLY PROOFED STAINLESS STEEL









Root Post Systems Stainless Steel		Lengths	12 mm	14 mm	16 mm	17 mm	
Otaliness Steel	Contents	REF					
economy	Assortment: 1 Pilot Drill 3 Calibration Drills 3 x 10 Root Posts	40 250					
В А	Diameter A B		1,65 1,1	1,9 1,3	2,2 1,5		
Combi-Package	10 Posts, 1 Drill		40 200	40 201	40 202		
Calibration Drill	1		40 000	40 001	40 002		
classic	Assortment: 1 Pilot Drill 2 Calibration Drills 2 x 10 Root Posts	40 220					
В А	Diameter A B			1,8 0,96		1,8 0,96	
Combi-Package	10 Posts, 1 Drill			40 226		40 221	
Calibration Drill	1			40 026		40 021	
elyptic	Assortment: 3 x 10 Root Posts	40 260	1,63	1,88	2,20		
Refill	10 Root Posts		40 210	40 211	40 212		
Enlarging Drill, universal with cutting tip	1	43 000					





ExaPin parapulpal pin made of x-ray visible HT-Glassfiber.

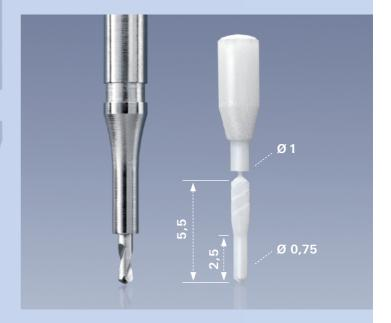
### Your advantages:

Dentine preserving and stress-free insertion:

Due to a dentine similar E-module, a more homogeneous restoration than with a titanium pin can be expected.

### Efficient and safe handling:

Due to a placing part, which can be easily removed by just twisting after the composite is cured.



0216 6.07

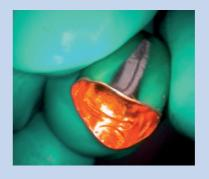


ExaPin	Size	Content	REF
ExaPin Trial Kit		1 drill, 4 ExaPin	46000
ExaPin drills	Ø 0,75 mm	1	46005
ExaPin pins	Ø 0,75 mm	5	46615



### PROTECT ECT

### THE PERFECT TEMPORARY CROWN









### Free of nickel

For patients with metallic dental fillings (e.g. Amalgam, Gold) in their dentures, we recommend to use PROTECT Crowns REF 480X... with passivated, gold coloured oxide layer.

### **Economical and efficient**

- time-saving, because there is no need to make an impression
- cost-saving, because of low material costs

### Optimal fixation of the occlusion

No harmful influence to the vitality of the pulpa While using temporary composites, high temperature can occur which can be harmful for the pulpa.\*)

Tested concerning biocompatibility according to ISO 10993

\*) Literature: Scientific report in Quintessenz 51,4,349-356(2000)

0916 **7.01** 






PROTECT Temporary Crowns					REF											
Temporary Crowns		Contents			silver coloured					gold coloured						
64 Molars + 36 Bicuspid Assortment	ls	100			368					483						
Refill Please add size		4	ļ		360X				480X							
Molars upper right	MUR	26	27	28	29	30	31	32	33	34	35	36	37	38	39	40
Molars upper left	MUL	26	27	28	29	30	31	32	33	34	35	36	37	38	39	40
Molars lower right	MLR	26	27	28	29	30	31	32	33	34	35	36	37	38	39	40
Molaren lower left	MLL	26	27	28	29	30	31	32	33	34	35	36	37	38	39	40
Bicuspids upper	BU	15	16	17	18	19	20	21	22	23	24	25	26	27	28	29
Bicuspids lower	BL	15	16	17	18	19	20	21	22	23	24	25	26	27	28	29

Temporary Crowns are also available in the export-sizes 1-20.



### PROVISA/ SA

### THE ECONOMICAL TEMPRORAY SOLUTION







### Individual adaption

by using a shell and modulation of the fissures by the occlusion

#### Free of nickel

For patients with metallic dental fillings (e.g. Amalgam, Gold) in their dentures, we recommend to use PROTECT Crowns REF 480X... with passivated, gold coloured oxide layer.

### **Economical and efficient**

- time-saving, because there is no need to make an impression
- cost-saving, because of low material costs

### Optimal fixation of the occlusion

No harmful influence to the vitality of the pulpa While using temporary composites, high temperature can occur which can be harmful for the pulpa.\*)

### Tested concerning biocompatibility according to ISO 10993

0911 **7.02** 

<sup>\*)</sup> Literature: Scientific report in Quintessenz 51,4,349-356(2000)





PROVISA   Shells		RI	EF
	Contents	Aluminium Shells	Tin Shells
Plastic assortment	100	372	378
Cardboard assortment	100	371	
Refill, Please add size	100	370X	
Refill, Please add size	10	374X	382X



# Copperbands S O N ATR-Impression Shells









For exact impression, especially in the subgingival section.

### **Economical**

The exact impression forms a accurate fitting crown, which is precise in every detail. Later corrections of the finished work, caused by insufficient impression, are time-consuming and expensive and therefore inefficient.

8.01







Copper Bands						
		Copper Bands polished		Coppei rough a	ATR rough adhesive	
	Contents	hard soft		hard soft		soft
Gauges kit	100	502 H	502 W	503 H	503 W	
Plastic assortment	100	310 H	310 W	295 H	295 W	126
Cardboard assortment	100	306 H	306 W			
Refill, Please add size	100	305 HX	305 WX			
Refill, Please add size	10	302 HX	302 WX	288 HX	288 WX	125
ATR-impression shells	50					127



## Riveting twheels Wheels



### While using riveting wheels no gold is removed.

For correction of crowns with overhanging edges
For smoothing porous castings

For riveting of long pivoteeth

9.01

on a scale of 1:1







Riveting Wheels								
REF								
320	321	322						



## »PULLover«OVET«

### RETRACTION TUBE

The »PULLover« is a stretchable tube which just needs to be pulled over the tooth stump.

#### The features are:

Easy to fit

Time-saving adaption procedure
Just pull over the tooth stump

Improved position stability in the sulcus
Thanks to its elasticity

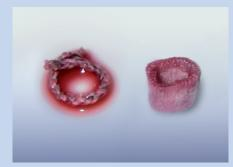
### **Oustandingly absorptive**


Thanks to special treated synthetic fibers. The meshes function as pores, which improve the suction power with their capillary action.

















»Pullover« Retractiontube, length 40 cm

»PULLover«				
Intro Kit: Retraction Tube, Ø 5 mm, length 40 cm, in Dispenser (REF 88110) Application Tweezers, stainless steel (REF 88200) Instruction for Use	Assortment	88 400		
Test Kit: Retraction Tube, Ø 5 mm, length 10 cm Application Tweezers, stainless steel (REF 88200) Instruction for Use	Assortment	88 500		
Retraction Tube, Ø 5 mm, length 40 cm, Refill Pack	each	88 100		
Retraction Tube, Ø 5 mm, length 40 cm, Dispenser, refillable	each	88 110		
Application Tweezers, stainless steel	each	88 200		
Dispenser, stainless steel	each	88 300		



### SHARPOUT PCUT CROWN CUTTERS

Due to their optimized criss-cross cutting parts, the SHARPcut crown cutters are suitable for easily cutting crowns of metal alloys, as well as veneers made of low fusion ceramics and for composites.

### The features are:

Minimized risk of fracture


**Optimized cutting characteristics** due to optimized criss-cross blade design

### The results are:

- high material reduction
- minimized vibration
- longterm performance

### **Easy penetration**

Due to transversal blades at the tip









SHARPcut   Crown Cu	Solid Carbide			
	Length cutting part	Code	Contents	REF
Ø 1,0 mm	2 mm	white	5	9202
Ø 1,0 mm	4 mm	white	5	9204
Ø 1,2 mm	2 mm	yellow	5	9222
Ø 1,2 mm	4 mm	yellow	5	9224
Ø 1,4 mm	2 mm	blue	5	9242
Ø 1,4 mm	4 mm	blue	5	9244
SHARPcut Trial Kit	1 piece Ø 1,2 mm / 1 piece Ø 1,2 mm / 1 piece Ø 1,4 mm /	4 mm / yellow	3	9210



# PoliDisk SK PoliSHING DISCS



PoliDisk polishing discs made of extra thin 50  $\mu$ m polyester foil – or 75  $\mu$ m for x-coarse. The PoliDisk with white grit is coated with aluminum-oxide, the PoliDisk with black grit with carbon silicide.

**PoliDisk Mandrel** with hexagonal mandrell holding fixture to avoid twisting, thus enabling efficient polishing.

**PoliStripe** polishing stripes for manual mode with two different grits for the treatment of the approximal areas.







PoliDisk Mandrel box of 5		REF			
universal		25000			
PoliDisk grit		Ø 9 mm REF	Ø 13 mm REF		
white (fine)	9 µm aluminium oxide	25041	25051		
red (medium)	ed (medium) 30 µm aluminium oxide		25052		
blue (coarse)	blue (coarse) 50 µm aluminium oxide		25053		
green (x-coarse)	70 µm aluminium oxide	25004	25034		
green (x-coarse), black grit 70 µm carbon silicide		25005	25035		
Starter Kit Content: 2 Mandrel, 5x20 PoliDisk, a	assorted	25100 25200			
Trial Set Content: 1 Mandrel, 5x2 PoliDisk, assorted			25020		
PoliStripe box of 80	grit	REF			
white + grey (medium + coarse)	30 μm + 50 μm aluminium oxide	25300			



## Politool O O

### PoliTool

filled with carbon silicide to polish, for example, precious metals or amalgam.

### **PoliTool Composite**

filled with carbon silicide recommended for composites.

#### PoliTool ceram

filled with **micro-fine diamond powder**. These are especially convenient for shaping, smoothing and high lustre polishing hard materials, like ceramic or composites.

Pink coloured polishers for pre-polishing and grey polishers for high lustre polishing.





System Box, each

PoliTool, box of 5

	dark grey medium REF	brown fine REF	green x-fine REF	light yellow medium REF	light green fine REF	pink medium REF	grey fine REF	
-	20021	20001	20011	23001	23011	22001	22011	
-	20022	20002	20012	23002	23012	22002	22012	
	20023	20003	20013	23003	23013	22003	22013	
<b>}</b> —		20004	20014	23004	23014	22004	22014	
	20025							
PoliTool Trial Kit Content: 12 polishers, each 1 polisher brown + green + dark grey		20000						
PoliTool Composite Trial Kit Content: 2 polishers REF 23002, REF 23012				23000				
PoliTool ceram Trial Kit Content: 2 polishers REF 22002, 22012						22000		

PoliTool Compos., box of 5

PoliTool ceram, box of 1